## The Ups and Downs of Small Business Employment

Big Data on Payroll Growth and Volatility



JPMORGAN CHASE & CO.
INSTITUTE

## **Executive Summary**

Small businesses, defined as businesses with fewer than 500 employees, play a critical role in the US economy. They provide work for nearly half (48 percent) of all employees in the US and are credited with creating 52 percent of net job growth. Small businesses also account for a significant share of personal income, given their average annual payroll of \$45,000 per employee. Despite its importance, relatively little is known about the underlying dynamics of employment growth and volatility at the individual small business level. In particular, publicly available aggregate data provide an incomplete view of the ways in which employment in the sector shapes the financial well-being of small business owners and their employees.

As part of a broader research agenda on the small business sector, the JPMorgan Chase Institute constructed a sample of over 45,000 small business customers that had electronic payroll outflows for each of the nine non-holiday months of 2015. These individual small business payroll outflows provide an important lens on the contributions of small business sector employment to the US economy. Many public data sources that speak to the contribution of employment from the small business sector only provide data on job counts often measured only once per year. While payroll outflows are driven in part by job counts, they also provide a more granular and high-frequency view of employment and wages. Our unique dataset provides a granular view of payroll growth and volatility and their impact on employment at the individual business level.

**Data** 

We created a sample of 45,260 small businesses who hold Chase Business Banking deposit accounts and meet our criteria for small, core metropolitan employer businesses. We then used their combined 65 million transactions to produce a view of daily cash inflows, payroll and other cash outflows, and end-of-day balances over the nine non-holiday months from February 2015 to October 2015.

#### **Small businesses**



Hold Chase Business Banking accounts



End-of-day combined balances do not exceed \$20 million each day



Do not identify with more than a single address and/or a single industry

## Core metropolitan employer businesses

We define core businesses as those businesses that have financial activity that indicates they are not seasonal businesses, hobby businesses, small office/home office businesses (SOHOs), micro businesses, etc.

\$500+ For at least five of nine months, at least \$500 in outflows and 10 transactions

**1+** At least one inflow and outflow in each month



At least one and fewer than 500 employees in each payroll period



Are located in Metropolitan Areas where Chase has a representative footprint

## Selected key industries

The businesses we study are part of 12 selected key industries that comprise key elements of the small business sector:



Construction



Personal Services



Health Care Services



Real Estate



High-Tech Manufacturing



Repair & Maintenance



High-Tech Services



Restaurants



Other Professional

Metal & Machinery



Retail

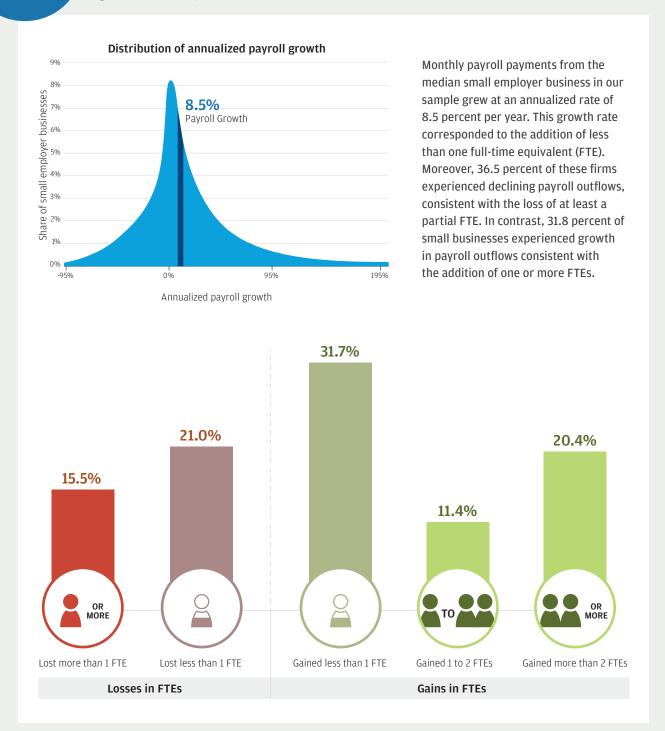


Wholesalers

Together, these 12 industries capture 73 percent of for-profit employer small firms and 65 percent of for-profit small business employment.

## Finding **One**

Payroll for most small employer businesses grew by less than the equivalent of one full-time employee in a calendar year, with median annualized payroll growth of 8.5 percent.



Note: We calculated annual full-time equivalent (FTE) wages for a firm by dividing the total annual payroll for its 6-digit NAICS industry by the total number of employees in that industry. We identify FTE changes by comparing annualized payroll growth to this annual FTE wage measure. Annual payroll and employee data are from the US Census Statistics of US Businesses.



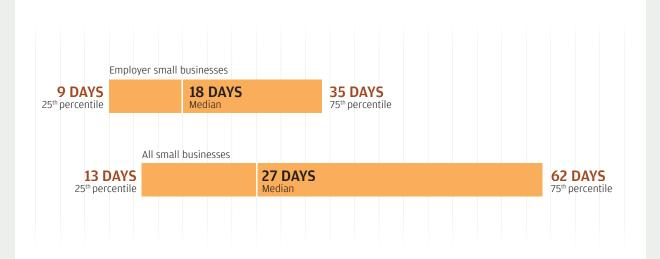
Payroll expenses were a material outflow for employer small businesses, which held fewer cash buffer days than nonemployer small businesses.

The typical employer small business had payroll outflows of \$18,700, or 18 percent of all outflows.



Large payroll outflows can pose significant challenges to small businesses with limited liquidity. We found that across employers and nonemployers, the typical small business only carried 27 cash buffer days. Moreover, the typical employer small business had only 18 cash buffer days, significantly fewer than 27. The size and volatility of payroll expenses may put substantial stress on the relatively limited cash reserves of these employer small businesses.

**Cash buffer days** are the number of days of cash outflows a business could pay out of its cash balance if its inflows were to stop. We estimate cash buffer days for a business by computing the ratio of its average daily cash balances to its average daily cash outflows.

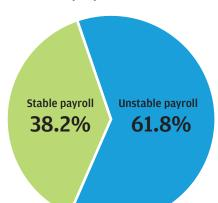


# Finding **Three**

Most small employer businesses experienced unstable payroll and employment volatility including job gains and losses and other spikes and dips in payroll.

61.8% of small employer businesses experienced unstable sustained gains and/or losses, spikes, dips, or spikes and dips.

## Share of employer small businesses



### **Small changes**

Businesses with small changes only experience payroll changes that are less than hiring or firing one employee.



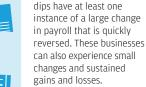
## Sustained gains and/or losses











Businesses with spikes or

# Finding **Four**

The typical small employer business experienced substantial volatility in payroll outflows, and volatility was highest for younger small employer businesses.

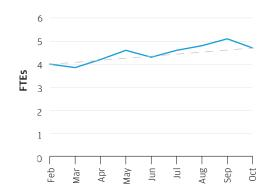
While small business payroll grew by less than the equivalent of one FTE over the course of a year, growth was rarely smooth.



## **LOW VOLATILITY**

#### Small changes

25 percent of small businesses experienced payroll changes no more volatile than the small changes pattern.

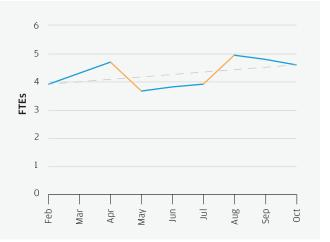




## TYPICAL VOLATILITY

### **Gains and losses**

Most small businesses experienced payroll changes similar to the gains and losses pattern.

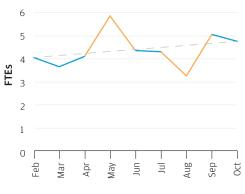




### **HIGH VOLATILITY**

### Spikes and dips

25 percent of small businesses experienced payroll changes at least as volatile as the spikes and dips pattern.

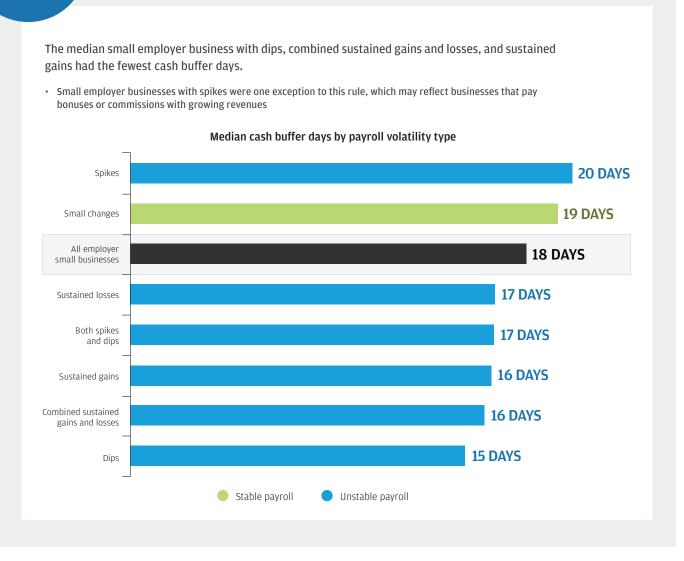


— Small change (<1 FTE)</p>

— Large change (1+ FTE)



Small employer businesses with more volatile payroll patterns tended to have fewer cash buffer days.



## Conclusion

The findings in this report are relevant for policy makers, advocates, and private-sector partners alike. These findings suggest that those who seek to help small businesses should focus not only on new business creation but specifically on minimizing payroll volatility, which can benefit both small business owners and employees. Moreover, they shed light on trade-offs inherent in policies that improve wages of small business employees but impose costs on small business owners.

This material is a product of JPMorgan Chase Institute and is provided to you solely for general information purposes. Unless otherwise specifically stated, any views or opinions expressed herein are solely those of the authors listed and may differ from the views and opinions expressed by J.P. Morgan Securities LLC (JPMS) Research Department or other departments or divisions of JPMorgan Chase & Co. or its affiliates. This material is not a product of the Research Department of JPMS. Information has been obtained from sources believed to be reliable, but JPMorgan Chase & Co. or its affiliates and/or subsidiaries (collectively J.P. Morgan) do not warrant its completeness or accuracy. Opinions and estimates constitute our judgment as of the date of this material and are subject to change without notice. The data relied on for this report are based on past transactions and may not be indicative of future results. The opinion herein should not be construed as an individual recommendation for any particular client and is not intended as recommendations of particular securities, financial instruments, or strategies for a particular client. This material does not constitute a solicitation or offer in any jurisdiction where such a solicitation is unlawful.

©2017 JPMorgan Chase & Co. All rights reserved. This publication or any portion hereof may not be reprinted, sold, or redistributed without the written consent of J.P. Morgan. www.jpmorganchaseinstitute.com